Gudeng Precision Industrial Co. Ltd 家登精密工業股份有限公司





Copyright© Gudeng Precision Industrial Co., LTD

Safe Harbor Notice



This presentation includes forward-looking statements. Forward-looking statements refer to statement that address activities, events or developments that Gudeng Precision expects or anticipates will or may occur in the future (including but not limited to projections, targets, estimates, market share, total addressable market (TAM) and business plans).

Gudeng's forward-looking statements are subject to significant risks and uncertainties and actual results may differ materially from those contained in the forward-looking statements. Gudeng does not undertake any obligation to publicly update any forwardlooking statement to reflect events or circumstances after the date on which any such statement is made or to reflect the occurrence of unanticipated events.

Gudeng Company Overview



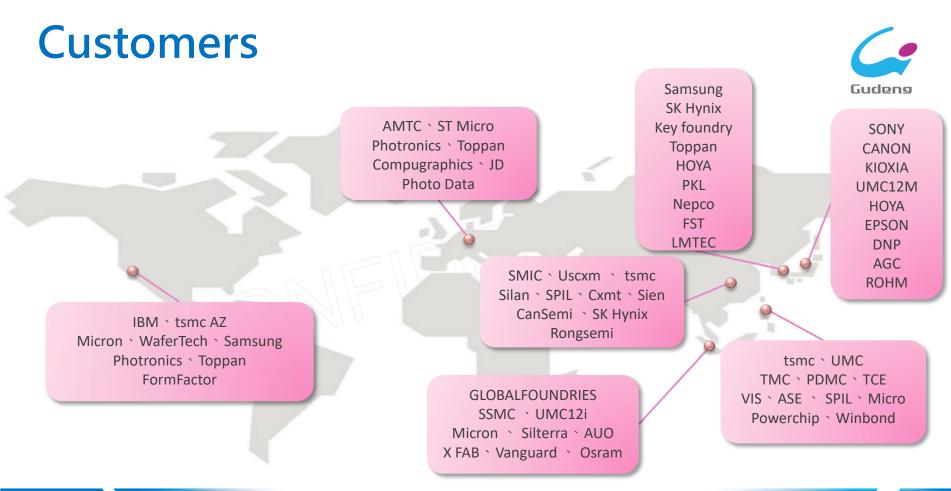
- Established : Mar. 20th , 1998
- ► Employee : 815
- ► Capital : US\$ 28 million
- ► 2020 Group Revenue : US\$ 83 million
- ► 2021 Group Revenue : US\$ 104 million
- 2022 Group Revenue : US\$ 150 million
- Main Product :

Semiconductor

- a. Mask Handling Solutions
- b. Wafer Handling Solutions
- c. Equipment
- d. Other Service

Aerospace





Gudeng Total Solutions



<u>Produ</u>	uct Application	Mask Carriers Wat		Automation lutions
		Product Design	Front End	OSAT/ Back end
		IC Design / Mask maker	Foundry/ IDM	Assembly/ Wafer sorting/ Final Test
	Mask Carriers	V	V	V
	Wafer Carriers		V	V
	Automation	V	V	



3D Advanced Packaging FP FOUP



- To continue the validity of Moore's Law, 3D advanced packaging technology has begun to enter a rapid growth
- 2021 3D packaging global capex will reach 11.9 billion US dollars, with a high growth rate in the next three years
- Gudeng is the first to develop 3D advanced packaging 510 FOUP, with market leadership and pricing power



- □ High-efficiency protection for 510x510 PCB during transportation and storage
- Maintain a clean environment with low humidity inside the FOUP, effectively reducing the risk of PCB contamination
- □ Compatible with AGV transportation



Taiwan: tsmc Unimicron NanYa PCB KINSUS Overseas: INTEL Ibiden Samsung AT&S

Gudeng Revenue

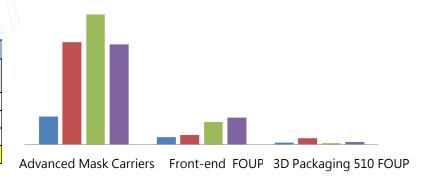


2022 Jan.~Dec. Key Product Revenue Performance :

Advanced Mask CarriersUS\$ 52 million 50% of the carrier revenueRSP CarriersUS\$ 19 million 18% of the carrier revenueFOUPUS\$ 19 million 18% of the carrier revenue

■ 2021 1H ■ 2021 2H ■ 2022 1H ■ 2022 2H

	2021 1H	2021 2H	2022 1H	2022 2H
Product	Product Reve		enue	
Advanced Mask Carriers	6,344,557	23,425,144	29,680,599	22,908,274
Front-end FOUP	1,643,997	2,092,293	5,084,396	6,172,400
3D Packaging PCB FOUP	392,933	1,394,900	226,100	470,204
Total	8,381,487	26,912,337	34,991,095	29,550,878



US dollars

Gudeng Revenue



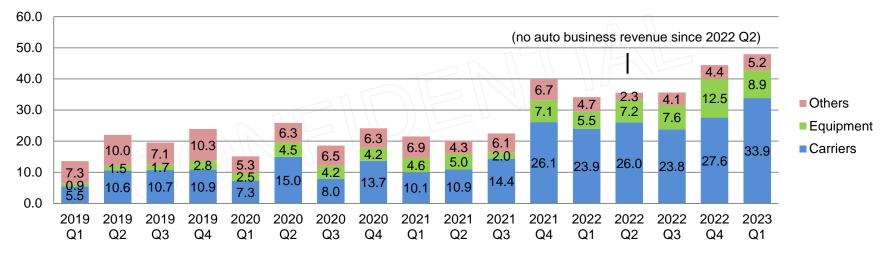


2022 Gudeng Revenue

Gudeng Revenue by quarter



Consolidated Revenue



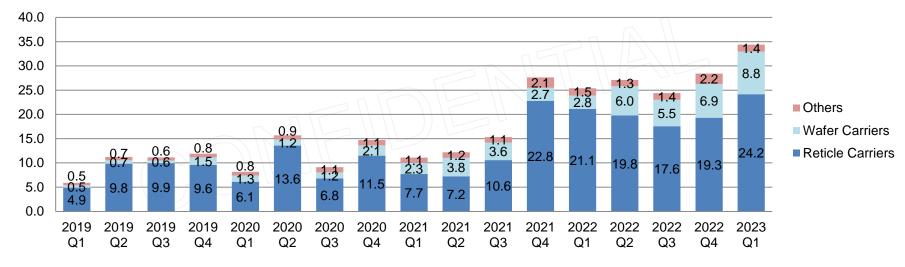
US million dollars

2022 Feb. US \$9.2 million revenue including auto business about 0.5 million 2023 Feb. US \$14 million revenue with no auto business 2022 Mar. US \$13.7 million revenue including auto business about 1 million 2023 Mar. US \$23.3 million revenue with no auto business

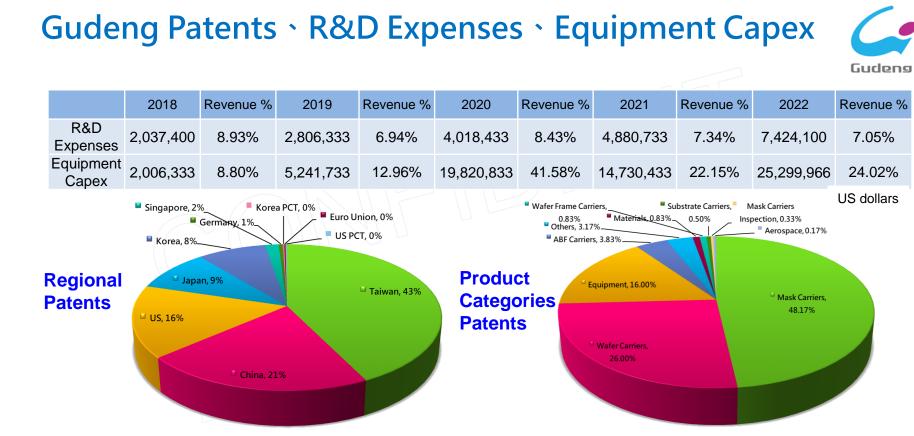
Gudeng Revenue by quarter



Core Business Revenue



US million dollars



As of Mar. 2023, 577 patents certificated Taiwan or abroad.

Gudeng Development Plan



Hi-NA EUV Worldwide Provider

- EUV Phase 2
- Smart Temperature & Vibration Detection

Mature Wafer Carriers

- FOSB
- Glass Box

Advanced Wafer Carriers

- Diffuser FOUP
- HD FOUP
- Frame Cassette
- 3D Packaging FOUP

New Material & Technology

- Equipment
 - Carrier Cleaning
 - Stocker Solutions
- **Inspection**
 - VOC Inspection

- Precise Machining
 - Reticle Stage

2023/4/12

Gudeng

Copyright© Gudeng Precision Industrial Co., LTD

Gudeng Core Competition



- Close relationship to customer
- Flexible manufacturing ability
- Rapid response toward customer needs
- 24-hours service for tier 1 customer
- With outstanding R&D talent
- Intensive training program for employees
- Project-base organization

	Gudeng	Competitor
Carriers Revenue	0.15 billion	0.85 billion
Carriers Profit	50%	21%
Stock Price	TPEx \$370	NASDAQ \$80



Gudeng ESG Performance



Management 2022 Revenue US\$150 million Customer Satisfaction 80.82 score

CGV Ranking 2nd grade



TOP 100 High Value Enterprises List

Social

Salary Increase Rate >9% better than industry



Medical Donation
US\$0.13million

8 Industry-University Cooperation Items



Environment

Annual Power Savings **55,604** kWh

Complete RO Water

System Project

Annual Water Savings **30,091** tons

Fabs Smart Electric Meters

Homemade **Eco-Friendly Pallets**

Gudeng Strategies Overview



- Gudeng business covers the world and remains strong growth power
- <u>China Market</u> :
- Reticle and wafer carriers 'market share continue to grow and take the place of other suppliers
- Capacity is sufficient to support the entire China market
- Accelerate the production base plan in China
- <u>US Market</u>:
- Focus on advanced processes and aim to become single source of key customers
- EUV, 3D packaging(Panel FOUP) shipments are steadily increasing
- Taiwan Market :
- Following Taiwan major customer global plan, Gudeng has become its main global supplier
- Wafer carriers certification completed by key customer, driving global customers to follow up
- Gudeng subsidiary Gudeng Equipment, 2023 Q1 public release, 2024 IPO, will grow simultaneously with carriers
- Aerospace materials have completed verification and started shipping, with significant revenue in 2023 and doublespeed growth in 2024



